

This certifies that

has completed the Ready, Set, Go! Preparedness Mission



For more information on wildland fire and the RSG! Program, please contact your local fire department or visit www.wildlandfireRSG.org.

Ready, Set, Go!

PREPAREDNESS MISSION

Are you ready for a wildland fire?




Mission 1: Know Your Area


A wildland fire can happen anywhere there are plants living outside. That includes a forest, grasslands, or even a swamp.

Draw a picture of what the outdoors looks like where you live.

Mission 4: Get Set

To get their safety kits SET in case of a wildland fire, Sarah and Caroline are packing their safety kits with their mom. Their mom adds water and snacks while Sarah adds her teddy bear and Caroline brings her doll. Help add color to their safety kits.

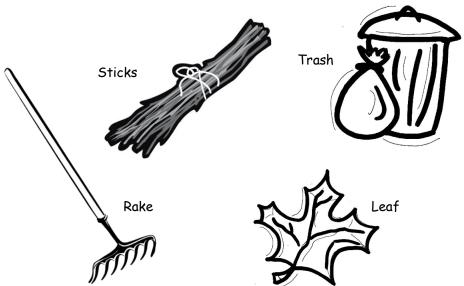




Mission 3: Be Ready

Having a clean yard helps get your home **READY** for a wildland fire. Color the leaves that Garrett is helping his dad rake.





Mission 6: Post Your Information

For your final RSG Mission, have a parent fill out the information below and help them post this sheet in a place where everyone in the family can see it.

Important Information

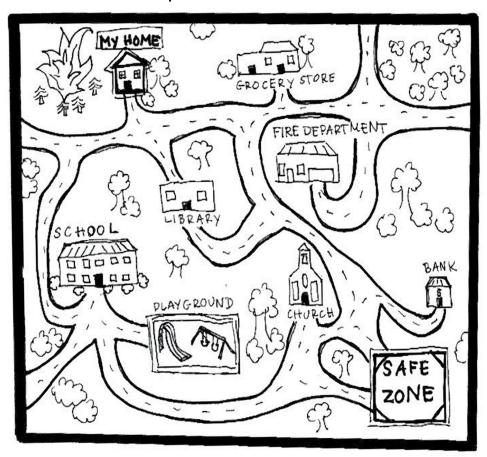
Parent's Cell Phone:
Other Cell Phone:
Family Friend's Name:
Family Friend's Phone Number:
In case of an Emergency call: 9-1-1
Safety Kit Location: READY, SET, GO!
Meeting Location if Separated:
(local park or playground in a safety zone)



IAFC's Wildland Fire Programs are funded in cooperation with the USDA Forest Service. This institution is an equal opportunity provider.

Mission 5: Go!

Sometimes it will be safer to GO, moving away from the wildland fire. Make sure you follow the directions of the firefighters and your parents. Both want you to be safe and away from a wildland fire.



Mission 2: Get to Know Your Firefighter

Firefighters wear different clothes when they fight different kinds of fires, depending on the kinds of fires they fight.

